

# It's All about Building a Better Product for Our Clients!

J&M Fluidics, Inc. 851 Tech Drive Telford, PA 18969

Toll-Free: (888) 539-1731 Fax: 267-203-8786

Access Doors

# Model: PSA88D

## Packaged Air-Cooled 88 Ton Chiller

#### STANDARD ON ALL J&M MODELS:

Pentra Microsmart, Programmable Logic Controller (PLC) with HMI Touch Screen Display. (Located inside front electrical cabinet)



#### **Standard Features:**

- ETL listed to UL1995 & CAN/CSA C22.2
  No. 236-11, 4th edition, 10/14/2011
- Single Point Power Connection
- Pentra Microsmart, Programmable Logic Controller (PLC) with easy to use HMI touch screen display
- Data Recording Memory Card
- STAINLESS STEEL, brazed plate evaporator
- SEMI-HEMETIC compressor with crankcase heater and vibration spring mounting kit
- Compressor discharge and suction pipe vibration eliminators
- Suction Accumulator
- · Liquid sight-glass, solenoid, TXV and replaceable core drier
- Water flow switch
- 24V control transformer
- Fan cycle control (+40°F)
- · Direct drive condenser fan motor
- Rust resistant, high CFM, aluminum condenser fan blade
- Condenser(s): copper tube/aluminum fin, Floating Tube™
- 5 year condenser warranty against tube sheet leaks
- Compressor motor contactor
- · Individual condenser motor contactors and fusing
- Condenser control panel with factory mounted door interrupt disconnect switch
- · Galvanized steel sheet metal cabinet
- 1/2 inch insulation on all water and refrigerant lines
- Operating Refrigerant charge from factory
- Factory Performance Test prior to shipment



Easy to Use Touch Screen Display on ALL J&M Chiller Models

### Options:

- Compressor Cylinder Unloading
- Remote Idec touchscreen control panel
- Industrial VPN Router
- 5 Port Ethernet Switch
- BacNet Gateway
- Process Pump VFD Controller
- 4 year extended compressor warranty
- 115 volt (rain tight) service outlet
- Non Fused Disconnect
- Phase Monitor, line voltage monitor offering protection against phase loss/reversal, unbalance and hi/lo voltage
- Compressor fusing
- Compressor Sound Cover
- Flooded cond. w/receiver/head pressure control (0°F)
- Heated, flooded cond. w/receiver/head pressure control (-20°F)
- Factory installed evaporator heat tape freeze protection
- Fused, STAINLESS STEEL process pump
- Dual process pump with manual changeover
- Dual process pump with auto changeover
- Pump suction isolation valve
- Water pressure gauge set
- Water Flow Meter
- · Copper finned condenser coil (coastal protection)
- BohnGuard™ coated condenser coil (coastal protection)
- Epoxy or Phenolic coated fins (coastal protection)
- Door Mounted HMI with weather proof cover

J&M FLUIDICS, INC. - PRODUCT DATA SHEE



# It's All about Building a Better Product for Our Clients!

J&M Fluidics, Inc. 851 Tech Drive Telford, PA 18969

Toll-Free: (888) 539-1731 Fax: 267-203-8786

# Model: PSA88D

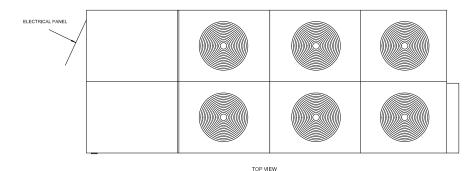
## Packaged Air-Cooled 88 Ton Chiller

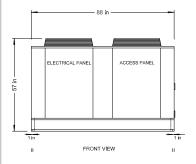
### **Product Dimensional Drawing**

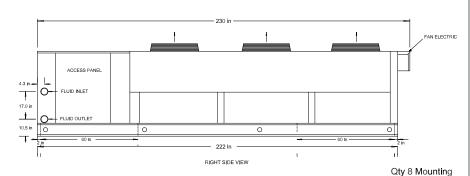
© Property of J&M Fluidics, Inc.



.438 Dia







### **Dimensional & Electrical Table (Dual Circuit)**

Chiller Models	Length Inches	Width Inches	Height Inches	Power			Compressor		RLA	LRA	Fan Motor				Chiller	Weight
				Voltage	Phase	Freq.	Qty.	НР	ea.	ea.	Qty.	FLA.	MCA	M.O.P	Fluid Conn.	Pounds
PSA88DF5		88	57	208/230V	3	60Hz	2	60	201.3	1070	6	7	500	600	4" FPT	6700
PSA88DH5	230			460V	3	60Hz			100.6	535		3.5	250	300		
PSA88DI5				575V	3	60Hz			71.8	405		2.8	200	250		

### **Capacity Table (Refrigerant R407C)**

Model	Compressor	LWT °F	80°F			90°F			95°F			100°F			105°F		
			TONS	KW	EER	TONS	KW	EER	TONS	KW	EER	TONS	KW	EER	TONS	KW	EER
88D	8DS3R67M	42.0	94.3	100.0	9.9	88.2	107.4	8.7	85.2	111.0	8.3	82.3	114.6	7.6	79.4	117.8	7.2
		44.0	98.2	101.0	10.2	92.0	109.0	8.9	88.8	112.6	8.5	85.9	116.2	7.9	82.9	119.8	7.3
		45.0	100.3	101.6	10.3	93.8	109.6	9.1	90.7	113.4	8.7	87.6	117.2	8.0	84.6	120.8	7.4
		50.0	100.5	104.0	11.1	95.7	113.0	9.7	100.1	117.2	9.1	96.8	121.4	8.5	93.7	125.7	7.9

Capacities on this chart are based on refrigerant R407C. Lower leaving water or low ambient can require the use of a glycol solution or other fluid blends.
 These solutions affect unit capacities. Please consult the factory on these or other special fluids.

KW input is for compressor(s) only.

<sup>3.</sup> EER = Energy Efficiency Ratio (BTU/watt-hour). Power inputs include compressor (s), condenser fan motor (s) and control power.